

# Service Bodies

Extracted from Full Scelzi Catalog January 2024

#### Standard Features On All Scelzi Signature Truck Bodies



Open tops - open top lids of 16 gauge galvanneal metal with smooth tops, "2" style hat section, using 18 gauge inner panel, with aluminum diamond plate overlay. Scelzi Enterprises has the strongest open tops in the industry. Heavy duty gas shocks 2 per open top for easy door opening. 4 1/2" deep open top trav Doors - double panel door 18 gauge outer, 20 gauge inner laminated together for greater durability "Z" style hat section for extra strength. Doors mounted using stainless steel hinge block with nylon insert, stainless steel self sealing mono bolt, and 5/16 stainless steel full length door shaft.



All beds are caulked with Ultra Neoprene sealers, and the underside of the bed and wheel wells are undersealed before the bed is installed

are added for longest durability

Three-year bulkhead to bumper warranty

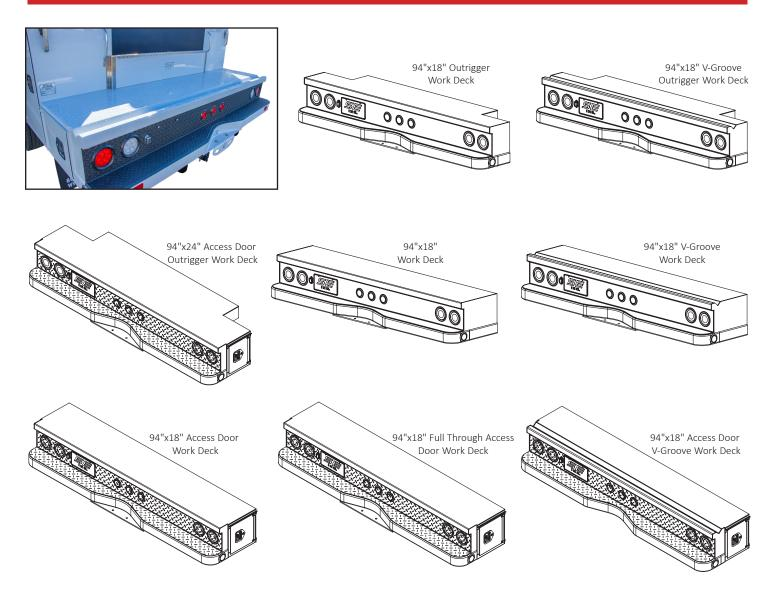
Multiple coats of primer and urethane paint

All compartment doors equipped with barrel locks

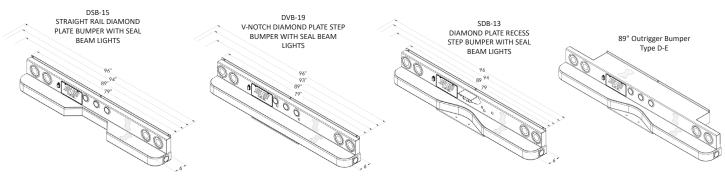
## **Common Options on Signature Service Bodies**



#### Work Decks



#### **Bumpers**



Other bumper style options available, but not shown

SCELZI ENTERPRISES, INC

www.seinc.com

# **SIGNATURE SERVICE** Bodies





#### SINGLE REAR WHEEL

## **Standard Specifications**

**Body Dimensions Available:** 

SB-80 SB-98 **SB-108**  80 Inches Long x 79 Inches Wide 40 CA 98 Inches Long x 79 Inches Wide 56 CA 108 Inches Long x 79 Inches Wide 60 CA

> Tops Open Open Closed Closed

#### **Compartment Height:** 38 inches high is standard

Options: 33 and 43 inch high compartments are available as a special order.

|  | Rear Wheel:               | Single  | Style | Orientation |  |
|--|---------------------------|---|-------|-------------|--|
|  | Color:                    | White   | VO    | Vertical    |  |
|  | Storage Compartments:     | Aluminum diamond plate on top<br>See page 31 for tool box configuration options | НО    | Horizontal  |  |
|  |                           |   | V     | Vertical    |  |
|  | <b>Optional Top Rack:</b> | Powder coated over the cab contour material rack                                | Н     | Horizontal  |  |

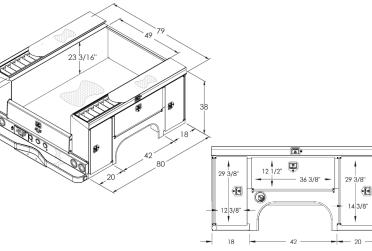


26

# **SIGNATURE SERVICE** Bodies

SB-80 Most Common Dimensions

13 1/2

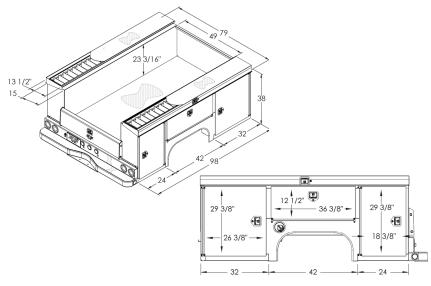




(SB-80-79-49-38-VO)

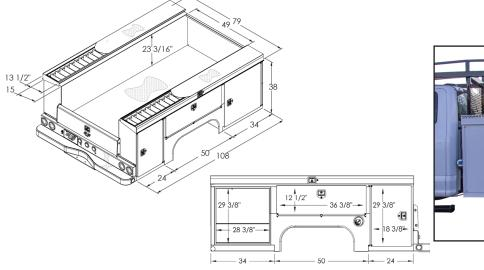
INC

SB-98 Most Common Dimensions (SB-98-79-49-38-VO)





#### SB-108 Most Common Dimensions (SB-108-79-49-38-VO)





# SIGNATURE SERVICE Bodies - DUAL





#### **DUAL REAR WHEEL**

#### Standard Specifications

Body Dimensions Available:

98 Inches Long x 96 Inches Wide 56 CA
108 Inches Long x 94 Inches Wide 60 CA
132 Inches Long x 94 Inches Wide 84 CA
156 Inches Long x 94 Inches Wide 108 CA

#### Compartment Height: 38 inches high is standard

Options: 33 and 43 inch high compartments are available as a special order.

SBD-98

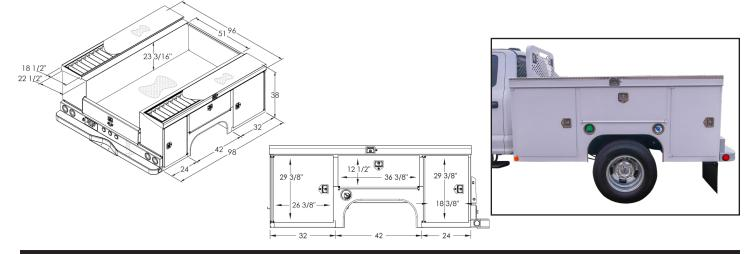
SBD-108 SBD-132

SBD-156

| Rear Wheel:               | Dual  |
|---------------------------|---|
| Color:                    | White   |
| Storage Compartments:     | Aluminum diamond plate on top<br>See page 31 for tool box configuration options |
| <b>Optional Top Rack:</b> | Powder coated over the cab contour material rack                                |

| Style | Orientation | Tops   |
|-------|-------------|--------|
| VO    | Vertical    | Open   |
| НО    | Horizontal  | Open   |
| V     | Vertical    | Closed |
| н     | Horizontal  | Closed |





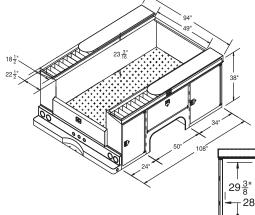
# **SIGNATURE SERVICE** Bodies - **DUAL**

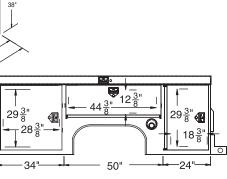
**SBD-108** 

**Most Common Dimensions** 

(SBD-108-94-49-38-VO)

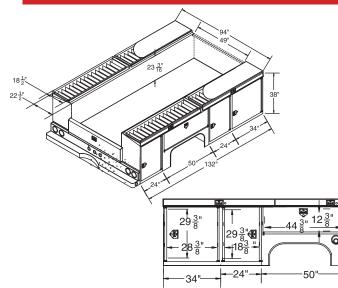
INC







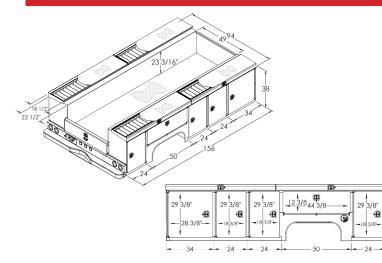
**SBD-132 Most Common Dimensions** (SBD-132-94-49-38-VO)





Most Common Dimensions (SBD-156-94-49-38-VO) **SBD-156** 

18<del>3</del>-24"-





# **SIGNATURE SERVICE** Body Insert



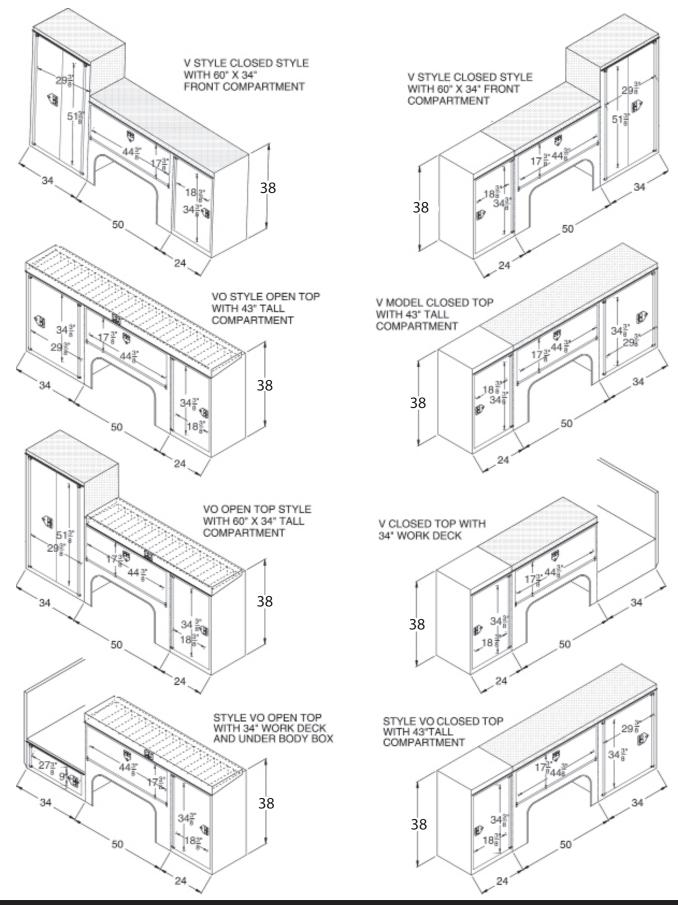


#### 2 Cubic Yard Capacity Service Body Custom Dump Insert

| Body Dimensions:          | SB-98-79-49-38   | Length = 99.5 inches        | 56 CA             |       | r           |  |
|---------------------------|--|-----------------------------|-------------------|-------|-------------|--|
| body Dimensions.          | SB-108-79-49-38  | Length=109.5 inches         | 60 CA             | Style | Orientation | Торѕ   |
| Course through the second |  |                             |                   | VO    | Vertical    | Open   |
| Construction:             | <ul> <li>44" Wide Inside x 21" Sid</li> <li>12 Ga. Steel Throughout</li> </ul>   | es x 22 Tall Gate x 21 E    | зикпеай           | V     | Vertical    | Closed   |
| Color:                    | <ul> <li>21" Bulkhead</li> <li>22" Double Acting Tailgat</li> <li>3 Flange Top Rail</li> <li>Beveled Floor Corners at</li> <li>4" channel crossmembers</li> <li>5" Long Sills</li> <li>Pinned Tailgate Locks</li> <li>White is standard</li> </ul> | sides                       |                   |       |             |  |
| Hoist:                    | • Scelzi CS412T-11 electron  | ie even hudrevlie           |                   |       |             |  |
|                           | single acting hoist 4.1 ton<br>• Full steel sub-frame integ<br>body understructure<br>• Double acting, Power Up,<br>• LED Body Raised Warning  | rated into service<br>/Down |                   |       |             | e  |
|                           |  | В                           | 3 FLANGE TOP RAIL |       |             | CUBIC YARD DUMP INSERT<br>GA. STEEL THROUGHOUT |
| 30 SCEL                   | ZI ENTERPRISES, INC  | : www                       | .seinc.com        |       | 800-8       | 358-2883                                       |



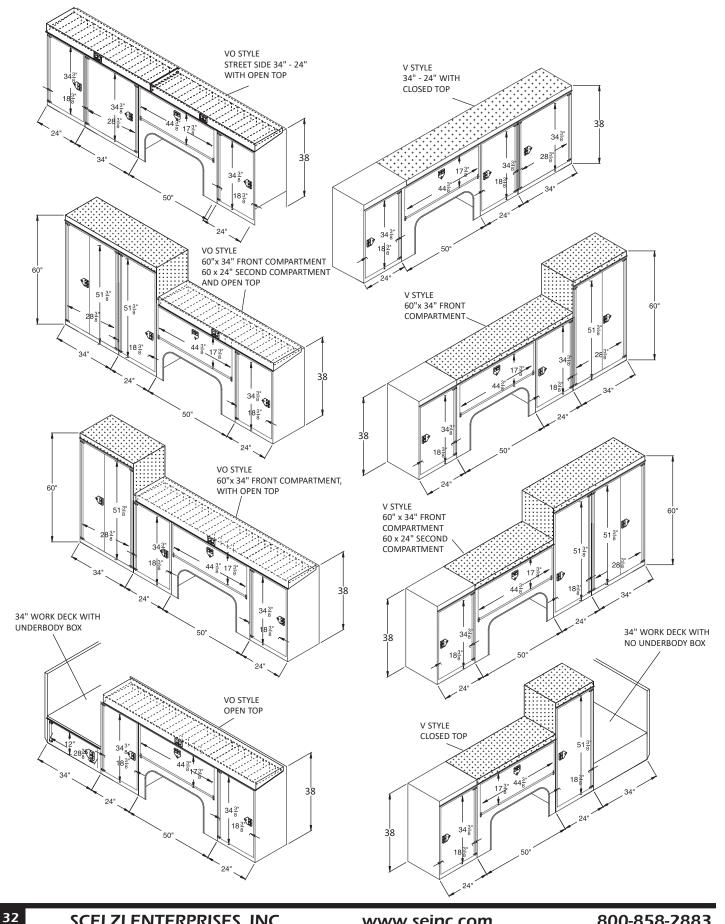
Dimensions shown represent 38" tall body with 22-1/2" wide compartments. Optional 20" wide compartments available.



## **Crane and Signature Service Body Configuration Options**



Dimensions shown represent 38" tall body with 22-1/2" wide compartments. Optional 20" wide compartments available.



## **Crane and Signature Service Body Configuration Options**



Dimensions shown represent 43" tall body with 22-1/2" wide compartments. Optional 20" wide compartments available.

